TRIUMPH TRIDENT 660 & TIGER 660 2021-2023

FITTING INSTRUCTIONS

GBRacing® World Class Motorcycle Protection

THIS SHEET INCLUDES FITTING INSTRUCTIONS FOR THE FOLLOWING PARTS:

Secondary Alternator Cover Part No. EC-T660-2021-1-GBR / Secondary Clutch Cover Part No. EC-T660-2021-2-GBR / Secondary Pulse Cover Part No. EC-T660-2021-3-GBR

Note: Manufacturer advises to use thread lock on all bolts.

SECONDARY ALTERNATOR COVER - PART NO. EC-T660-2021-1-GBR

- 1 Remove 4 bolts as shown in from stock OE Alternator cover.
- 2 Place the Secondary Alternator Cover over the stock cover and assemble 4 replacement M6X45HHF bolts.
- 3 Tighten bolts to a Torque of 10 Nm as per manufacturer's recommendations. DO NOT OVERTIGHTEN.








SECONDARY CLUTCH COVER PART NO. EC-T660-2021-2-GBR

<u>PLEASE NOTE</u>: When fitting on the **TIGER 660 MODEL**, the plastic cover on the frame will need to be removed to fit the clutch cover and then be replaced.

- 1 Remove 4 bolts as shown from stock OE Clutch cover.
- 2 Place the Secondary Clutch Cover over the stock cover and assemble 4 replacement M6X40HHF bolts. At **Bolt 4**, please assemble the **two supplied copper** washers as shown in <u>Fig.1</u> when fitting the bolt.
- 3 Tighten bolts to a Torque of 10 Nm as per manufacturer's recommendations. DO NOT OVERTIGHTEN.













SECONDARY PULSE COVER PART NO. EC-T660-2021-3-GBR

- 1 Remove 4 bolts from stock OE Pulse cover.
- 2 Place the Secondary Pulse Cover over the stock cover and assemble 4 replacement M6X25HHF bolts.
- 3 Tighten bolts to a Torque of 10 Nm as per manufacturer's recommendations. DO NOT OVERTIGHTEN.

Fig.1







Engine Cover Set: EC-T660-2021-SET-GBR

EC-T660-2021-1-GBR, EC-T660-2021-2-GBR, EC-T660-2021-3-GBR

www.GBRacing.eu